



Effectively Communicating Safety with Elected and Tribal Officials

National Transportation in Indian Country Conference September 17, 2019



Participants

- » Name
- » Agency/Organization
- » Job Responsibilities
- » Training Goal



Workshop Goal and Purpose

Goal

Ensure road safety practitioners maximize opportunities to communicate technical transportation safety information to a non-technical audience

Purpose

Provide practitioners
practical methods and tips
to effectively communicate
technical information to
their tribal officials and
leaders and the public



Workshop Overview

Part 1	Communication Basics
Part 2	The Importance of Communicating Transportation Safety with Tribal Officials and Others
Part 3	Ways to Discuss Transportation Safety and Effectively Communicate Your Message
Part 4	Techniques to Engage Local Elected Officials



Part 1: Communication Basics



What is Communication?





How to be Persuasive

Credibility

Emotion

Logic



Communication Problems

» Barriers


- Environmental
- Language
- Psychological

» Miscommunication

- Information is incorrectly delivered
- Information is misinterpreted

» Personal Values & Beliefs

Myths and misconceptions about safety





Part 2: The Importance of Communicating Safety with Elected Officials and Tribal Leaders



The Importance of Transportation Safety to Elected Officials and Tribal Leaders

- » Knowledge of issues
- » Budget and funding
- » Responsibility for the quality of life and public health
- » Partner access
- » Ability to make a difference



Supporting Transportation Safety

- » Bring up safety at meetings and other public forums
- » Discuss safety issues in newsletters, web sites, blogs and ensure elected officials receive the information
- » Request testimony from safety experts when legislating on road improvements
- » Assist in the planning process and determining funding
- » Know the types, locations, and causes of crashes in their area
- » Understand the role of the 4 Es of safety











Challenges in Communicating Safety

- » Varying levels of expertise in the subject area
- » Limited time available
- » Multiple issues and concerns that all need attention
- » Limited budgets and resources



Meeting With Elected Officials

Tips for a Successful Meeting

- Be flexible with scheduling
- Address the individual formally
- Be a good listener
- Stick to the issue
- Follow up with additional information as appropriate
- Be prepared



Part 3: Ways to Discuss Transportation Safety and Effectively Communicate Your Message



Communicating Safety to a Non-Technical Audience

- » Learn the facts
- » Keep it simple
- » Emphasize results using creative presentations
- » Network
- » Share successes



Learn the Facts

- » Problem locations, crash data, causes, and citizen concerns
- » Potential safety strategies and countermeasures to address issues
- » State and Federal funding options and relevant safety policies





Relevant Transportation Safety Policies

» Policies

- Policies on setting speed limits
- Cell phones and texting
- Distribution of HSIP and HSP funds
- Last call for alcohol at bars
- Red-light cameras
- Bicycle/pedestrian policies
- Motorcycle helmet use



Sources for Strategies and Proven Countermeasures

Safety Strategy

- Strategic Highway Safety Plan (SHSP)
- Long-Range Transportation Plan (LRTP)
- Freight Plan
- Bike Plan
- Pedestrian Plan
- Local Road Safety Plans

Proven Countermeasure

- FHWA Proven
 Countermeasures
- NCHRP 500 series
- NHTSA Countermeasures that Work
- Crash Modification
 Clearinghouse
- Highway Safety Improvement Program (HSIP) Manual



FHWA Proven Safety Countermeasures



Roundabouts



Corridor Access Management



Backplates with Retroflective Borders



Longitudinal Rumble Strips and Stripes on Two-Lane Roads



Enhanced Delineation and Friction for Horizontal Curves



Safety Edge_{SM}



Medians and Pedestrian Crossing Islands in Urban and Suburban Areas



Pedestrian Hybrid Beacon



Road Diet

https://safety.fhwa.dot.gov/provencountermeasures/



Keep it Simple

- » Clear and concise language
- » Non-technical jargon
- » Avoid acronyms
- » Make this statement simple
 - Fred from Ops asked us to send him the SHSP to see whether or not it was coordinated with the HSP, HSIP, the STIP and LRTP. He noted we are having trouble with our data because it is not MMUCC compliant. We'll also need to get with the HSO to resolve the SHSP EA data and FARS.



Emphasize Results Using Creative Presentations

» Tell the same story as your data

» Limit the information to your audience's need

» Be easily understandable and engaging





Sample Visuals



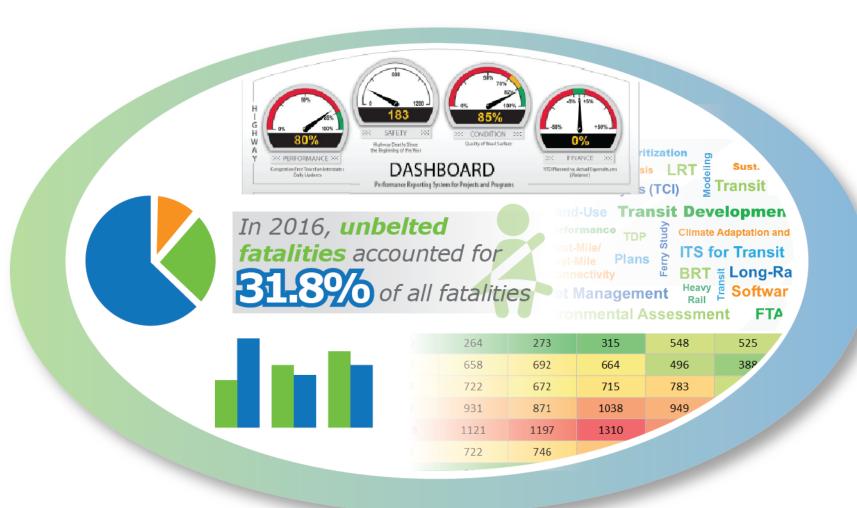
Before Safety Improvement

Proposed Low-Cost Improvement





Most Common Graphics





Network and Enlist Help from Partners

- » Law enforcement
- » Emergency medical services
- » Highway Safety
 Office staff





Share Successes

- » From similar communities
- » Effective countermeasures
- "Saved by the Belt"



Make it Personal

- » Interests
- » Background
- » Transportation experience
- » Constituent concerns



Potential Opposition

- » Know the arguments
 - Anticipate opposing views
- » Prepare responses

» Provide visual aids to address them





Case Study Road Diets – Grand Junction, CO

- » What are the facts?
- » How would you keep it simple?
- » What type of a presentation would you do?
- » What outreach is needed to other partners?
- » What successes would you present?



Common Mistakes for Presenters

- » Not knowing key information
- » Reading from the slides, not presenting
- » Providing too much information
- » Poorly designing the presentation
- » Including too many slides or too much information on one slide
- » Providing too many distractions with animations
- » Not checking all the equipment BEFORE the presentation




Part 4: Ways to Engage Local Elected Officials



In Person Meetings



Town Hall Meetings




Road Safety Events



One-on-One Meetings



Council Meetings



Open House



Other Means for Engagement

- » Phone
- » Email
- » Social media
- » News releases
- » Informational handouts
- » Public acknowledgement





What to think about before calling, emailing or meeting with an elected official?

Key Message

Strategy

Identify
Their Role



Plans for Action

- » Future engagement with elected officials/tribal leaders
 - Long and short term
- » Determine success
 - Hosting a meeting
 - Request accepted
 - Relationship established



Available Resources

Local/Rural Road Safety

https://safety.fhwa.dot.gov/local_rural/

Videos

http://safety.fhwa.dot.gov/local_rural/training/

Or contact the National Center for Rural Road Safety Help Desk at:

(844) 330-2200 or info@ruralsafetycenter.org

To learn more about the Safety Center:

http://ruralsafetycenter.org/about-our-center/history-of-the-safety-center/



Available Resources

- » Local/Rural Road Safety
 - https://safety.fhwa.dot.gov/local_rural
- » Training, tools, guidance, countermeasures, videos
 - https://safety.fhwa.dot.gov/local_rural/training/
- » Technical Assistance/Noteworthy Practices
 - https://rspcb.safety.fhwa.dot.gov/Default.aspx
- » National Center on Rural Road Safety
 - http://ruralsafetycenter.org
- » Tribal Technical Assistance Program
 - https://ttap-center.org/



Role Play Exercise

» Two volunteers

- Tribal leader
- Tribal planner or engineer

» Safety issue

 Install rumble strips at a location that has a high number of crashes

» Arguments

- Number of crashes, deaths, serious injuries along the road segment
- Benefits of rumble strips
- Cost



Presenter



Pam Beer
Cambridge Systematics, Inc.
Senior Associate

3 Bethesda Metro Center Suite 1200 Bethesda, MD 20814

301-347-0107

pbeer@camsys.com